# TRADE SENSE LTD FUND FACTSHEET



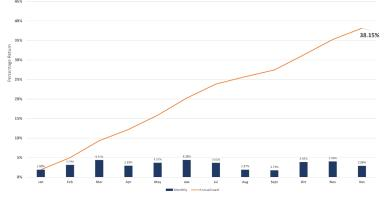
### Introduction


Trade Sense Limited is an authorized Forex Account Management Company licensed to choose and manage investments for its online Forex trading clients and develop appropriate investment strategies to enhance investor returns. Trade Sense Limited, a licensed money manager regulated by the Capital Market Authority (CMA), extends a compelling opportunity for you to maximize your investment potential by participating in our dollar-denominated fund. Our mission is to excel in the financial industry by delivering superior and transparent money management services. We are committed to offering efficient and customizable investment solutions while upholding the highest standards of integrity, versatility, and customer service.

24-month Net Return -	• To Last	Quarter End
-----------------------	-----------	-------------

7.66%
7.19%
8.37%
4.59%
9.32%
10.93%
7.21%
10.69%
8.24%

# Net Fund Performance Annualized (2023)





#### **Investment Terms**

Minimum Investment Top-Ups Investor Reporting

Custodian

Initial Fee Management Fee Redemption Fee Best Quarter Worst Quarter USD 20,000 USD 20,000 USD 2,000 minimum Monthly Statement Monthly FactSheet Nil Up to 5% Nil 10,93%

4.59%

#### **Contact Us:**

- **Q** +254 702 180 180 / +254 702 670 670
- P. O. Box 1530-00606, Nairobi, Kenya
- info@tradesense.co.ke
- www.tradesense.co.ke
- 17th Floor, JKUAT Towers Kenyatta Ave.

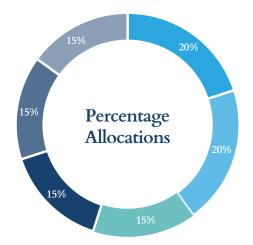
Assets	% Allocation
Major Currencies (USD, GBP, EUR, JPY)	20%
Metals (Gold, Silver)	20%
Commodities (Oil)	15%
NASDAQ	15%
S&P 500	15%
DAX40	15%

Trade Sense Ltd(a) (a) tradesensekenya

**f** Trade Sense LtdX @tradesensekenya

Past Performance Is No Guarantee Of Future Performance

# Portfolio Distribution (USD)



- Major Currencies (USD, GBP, EUR, JPY)
- Metals (Gold, Silver)
- Commodities (Oil)
- NASDAQ
- S&P 500
- DAX40

# Disclosure Track Record (Net of Fees)

## Commentary

The fund has consistently delivered strong performance over the past three years, boasting annualized returns of 30.57% in 2021, 27.81% in 2022, and 38.15% in 2023, consistently outpacing its benchmark and demonstrating its capability to generate alpha across diverse market environments. Monthly performance has shown stability and growth, with periodic fluctuations reflecting market dynamics, yet maintaining an upward trajectory throughout 2021 and 2023, indicative of effective risk management and strategic asset allocation. Quarterly performance further underscores the fund's resilience and adaptability, consistently capitalizing on market opportunities while prudently managing risks, resulting in sustained positive returns across quarters.

	Jan	Feb	Mar	Apr	May	Jun	Jul	Aug	Sep	Oct	Nov	Dec	Annualized
2021	3.86	3.48	0.98	4.28	1.05	2.14	1.38	2.01	3.27	1.94	2.46	3.72	30.57
2022	2.36	2.78	2.52	2.82	1.29	3.08	1.77	3.28	3.32	0.93	1.92	1.74	27.81
2023	1.89	3.09	4.34	2.89	3.65	4.39	3.61	1.87	1.73	3.83	3.98	2.88	38.15

## Risks

- 1. Changes in interest rates and differences in taxation policies for different securities can raise or lower return.
- 2. Some securities may cause some volatility in return with potential constraints on liquidity.

N/A The portfolio management team is cognizant of these risks and looks to minimize impact of risk exposures on the portfolio where such may arise.

## Disclaimer

Investment returns of an investment may fluctuate and past performance is not necessarily a guide to future performance.

The portfolio alocation and holdings are subject to change and should not be considered recommendations to purchase or sell a particular security.

TRADE SENSE LTD is a Money Manager licensed and regulated by the Capital Markets Authority in the Republic of Kenya, License No. 160.